

Mech-Eye NANO

Palm-Sized Industrial 3D Camera

High Precision • Small Size • Fast Acquisition
High Flexibility • Easy Integration • Competitive Price



Specifications

Recommended working distance: 300-600 mm

Near FOV: 220 × 150 mm @ 0.3 m Far FOV: 440 × 300 mm @ 0.6 m

Resolution: 1280 × 1024 Megapixels: 1.3 MP

Operating temperature: 0-45°C

Communication interface: Gigabit Ethernet

IP rating: IP65

Image sensor: Sony CMOS for high-end machine vision Point Z-value repeatability (σ)^[1]: 0.1 mm @ 0.5 m

Measurement accuracy (VDI/VDE)^[2]: 0.1 mm @ 0.5 m

Typical capture time: 0.6-1.1 s

Baseline: 68 mm

Dimensions: 145 × 51 × 85 mm

Weight: 0.7 kg

Input: 24 V DC, 1.5 A

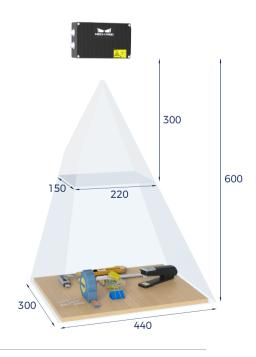
Light source: Blue LED (459 nm, RG2)/ White LED (RG2)

Safety and EMC: CE/FCC/VCCI/KC/ISED/NRTL


Cooling: Passive

MTBF (Mean Time Between Failures) : ≥ 40,000 hours

Field of View (mm)




Point Clouds



Precision component



Car charging port



0.68 mm thick workpiece



Small parts



^[1] One standard deviation of 100 Z-value measurements of the same point. The measurement target was a ceramic plate.

^[2] According to VDI/VDE 2634 Part II.